## HEARTWOOD

BY CACHET

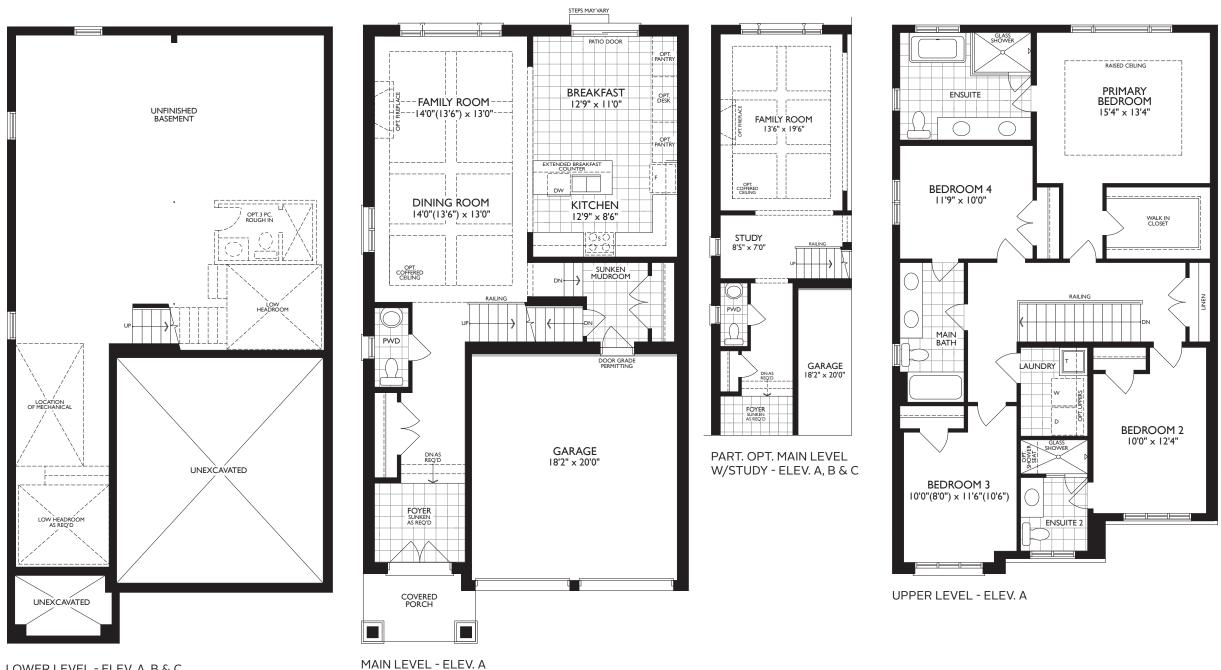
## THE VIOLET

ELEV. A | 2358 SQ FT ELEV. B | 2365 SQ FT ELEV. C | 2360 SQ FT **36**<sup>2</sup> COLLECTION



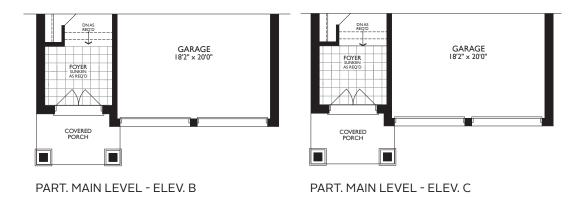






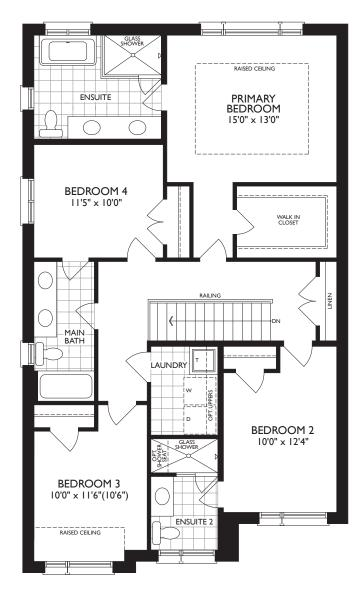
LOWER LEVEL - ELEV. A, B & C

COLLECTION

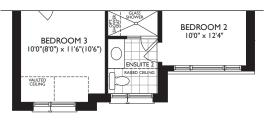


THE VIOLET ELÉV. A | 2358 SQ FT • ELEV. B | 2365 SQ FT • ELEV. C | 2360 SQ FT

Dimensions, specifications, layouts and materials are approximate only, may vary, and are subject to change as provided in the Agreement of Purchase & Sale. All representative square footage include applicable finished lower level and open to below and above areas. Square footage varies according to architectural style. Plans may be reversed. Illustrations are artist's concept. Elevation C partial floorplans apply to Elevation B full floor plan dimensions. E. & O.E. March 2024. 3602



UPPER LEVEL - ELEV. B



PART. UPPER LEVEL - ELEV. C

