HEARTWOOD BY CACHET

THE PERIWINKLE

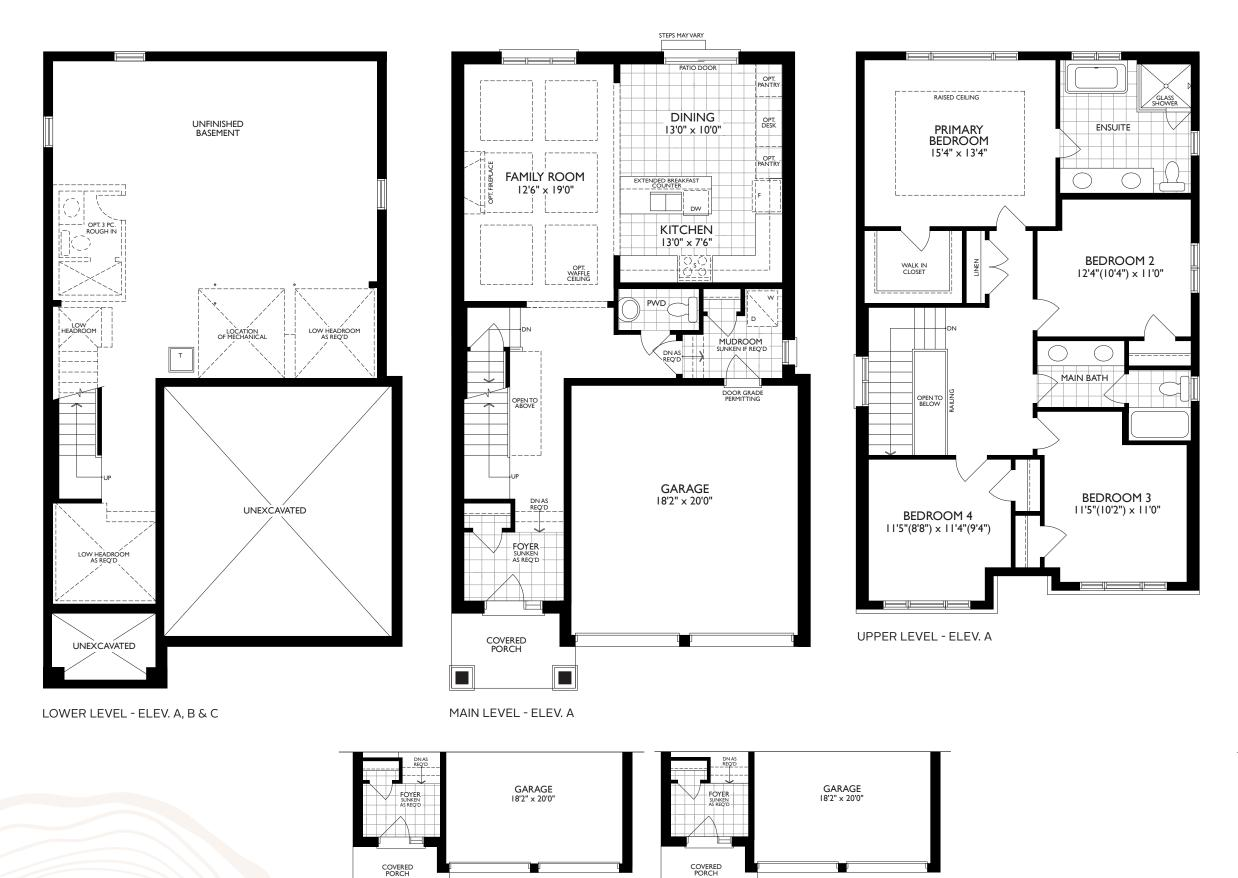
ELEV. A | 2097 SQ FT ELEV. B | 2098 SQ FT ELEV. C | 2106 SQ FT











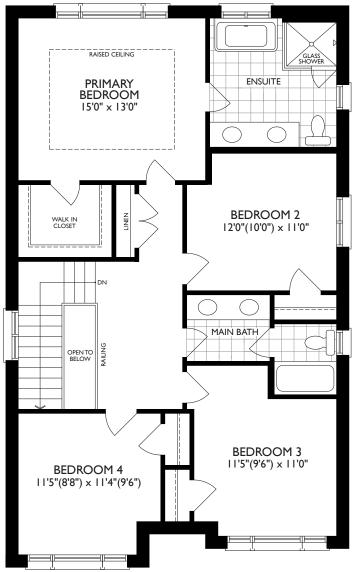
MAIN LEVEL - ELEV. B

COLLECTION

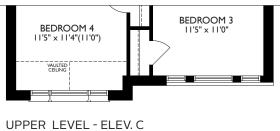
MAIN LEVEL - ELEV. C

THE **PERIWINKLE** ELEV. A | 2097 SQ FT • ELEV. B | 2098 SQ FT • ELEV. C | 2106 SQ FT

E. & O.E. March 2024. 3601



UPPER LEVEL - ELEV. B



Dimensions, specifications, layouts and materials are approximate only, may vary, and are subject to change as provided in the Agreement of Purchase & Sale. All representative square footage include applicable finished lower level and open to below and above areas. Square footage varies according to architectural style. Plans may be reversed. Illustrations are artist's concept. Elevation C partial floorplans apply to Elevation B full floor plan dimensions.

