

THE INDIGO

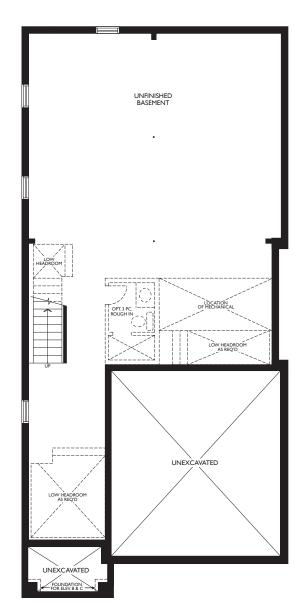
ELEV. A & B | 2793 SQ FT ELEV. C | 2821 SQ FT 36° collection



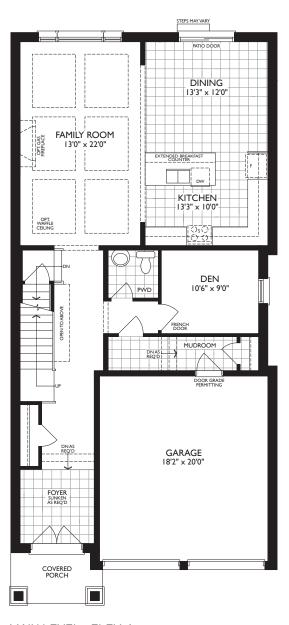




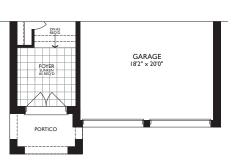




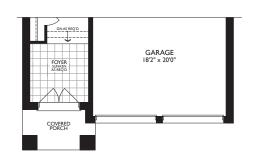
LOWER LEVEL - ELEV. A, B & C



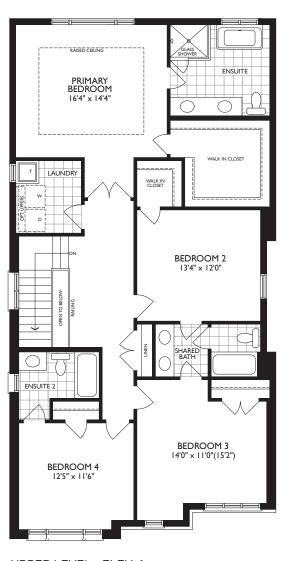
MAIN LEVEL - ELEV. A



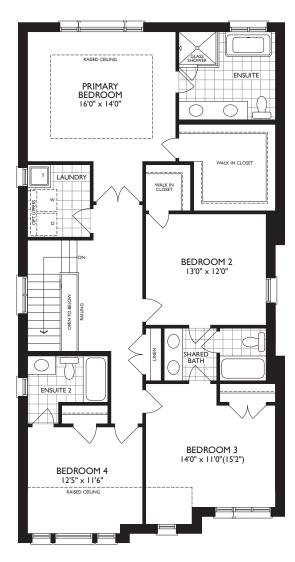
PART. MAIN LEVEL - ELEV. B



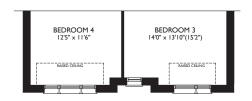
PART. MAIN LEVEL - ELEV. C



UPPER LEVEL - ELEV. A



UPPER LEVEL - ELEV. B



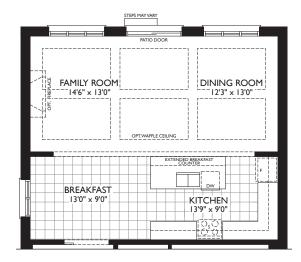
PART. UPPER LEVEL - ELEV. C



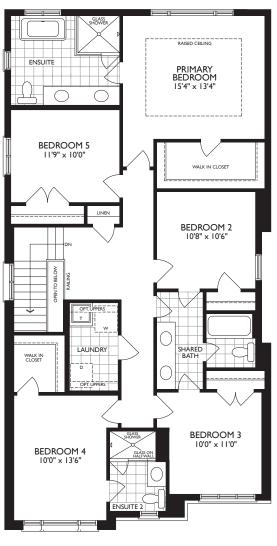
Dimensions, specifications, layouts and materials are approximate only, may vary, and are subject to change as provided in the Agreement of Purchase & Sale. All representative square footage include applicable finished lower level and open to below and above areas. Square footage varies according to architectural style. Plans may be reversed. Illustrations are artist's concept. Elevation C partial floorplans apply to Elevation B full floor plan dimensions. E. & O.E. March 2024, 3604

CACHET

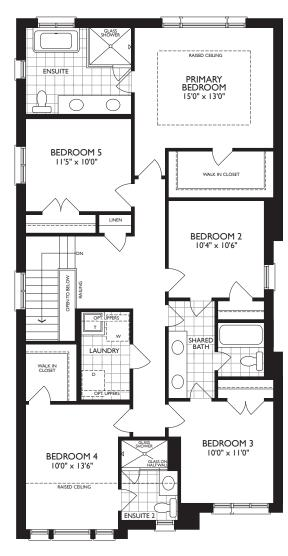
OPTIONAL FLOORPLANS



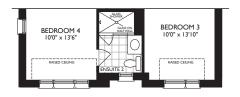
OPT. MAIN LEVEL - ELEV. A, B & C



OPT. UPPER LEVEL W/5 BEDROOM - ELEV. A



OPT. UPPER LEVEL W/5 BEDROOM - ELEV. B



OPT. UPPER LEVEL W/5 BEDROOM - ELEV. C