









THEBRIAR

ELEV. A - 2,908 SQ. FT.

ELEV. B - 2,909 SQ. FT.

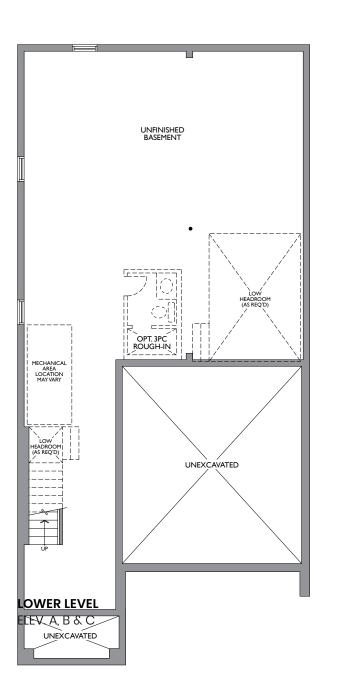
ELEV. C - 2,911 SQ. FT.

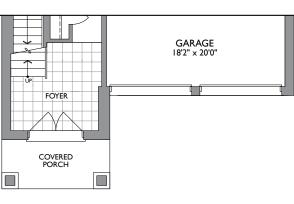




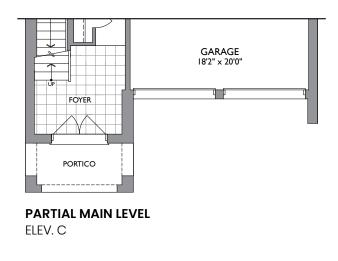


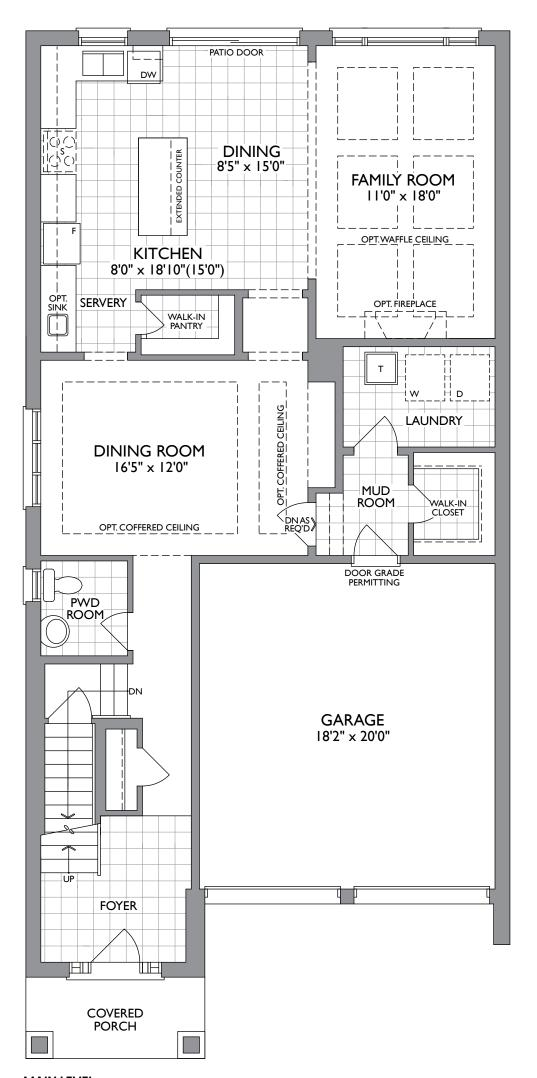


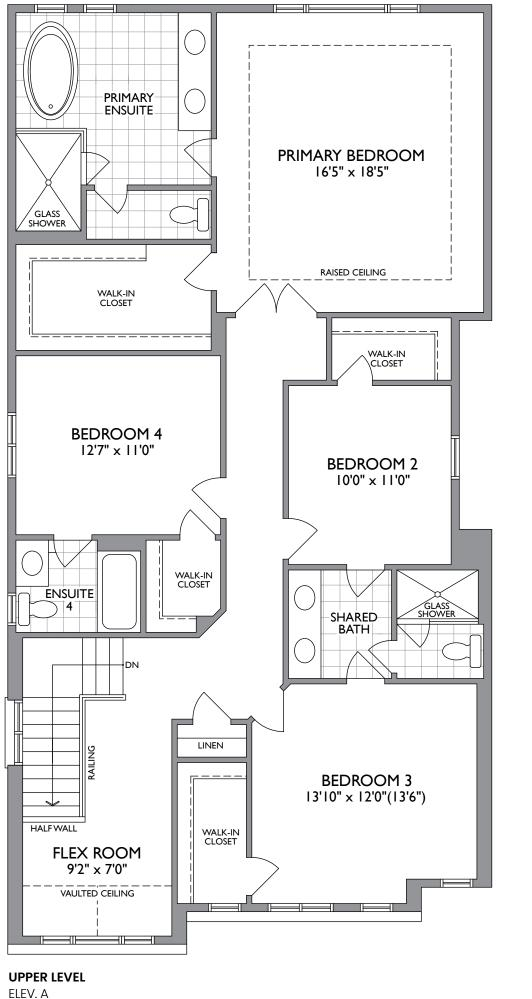


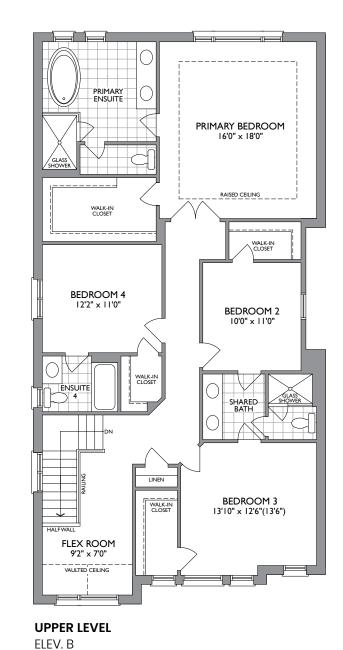


PARTIAL MAIN LEVEL ELEV. B









BEDROOM 3 FLEX ROOM

PARTIAL LEVEL ELEV. C



THE BRIAR

ELEV. A - 2,908 SQ. FT. ELEV. B - 2,909 SQ. FT. ELEV. C - 2,911 SQ. FT.

MAIN LEVEL

Dimensions, specifications, layouts, window sizes, and materials are approximate only, may vary, and are subject to change as provided in the Agreement of Purchase & Sale. All representative square footages include applicable finished lower level and open to below and above areas. Square footage varies according to architectural style. Plans may be reversed. Illustrations are artist's concept. Elevation C partial floor plans apply to Elevation B full floor plan room dimensions. E&O.E. June 2023. 3606.

